

E9W518					
base number	Color Temperature	Finish	Lens Options		

 ${\it 1. To \ build \ a \ product \ code \ in \ our \ configurator \ select \ the \ specify \ button \ on}}$ the base model # product page

2. To build a manual product code on this datasheet choose from the options listed below in blue font and add the suffix to the base model #

GENERAL

Series: Mini Corniche	
Brand: Platek	
Division: Exterior	
Mounting Type: Surface	
Mounting Location: Wall	
Subcategory: Wallwash	

Mounting Location: Wall Subcategory: Wallwash PHYSICAL Shape: Rectangle Length (mm): 300 Length (in): 11 13/16 Width (mm): 32 Width (in): 1 11/4 Extension (mm): 55 Extension (in): 2 31/16 Light Distribution: Adjustable / Direct Weight (kg): 1.2 Weight (lbs): 2.6 Screws: A4 stainless steel Diffuser: Clear tempered glass Gasket: Gore-Tex valve to prevent condensation inside the fitting. Fixture Finish: BLK / WHI / GRY / COR / ANT / BRZ Fixture Material: Extruded Aluminum ELECTRICAL		
PHYSICAL Shape: Rectangle Length (mm): 300 Length (in): 11 13/16 Width (mm): 32 Width (in): 1 11/4 Extension (mm): 55 Extension (in): 2 3/16 Light Distribution: Adjustable / Direct Weight (kg): 1.2 Weight (lbs): 2.6 Screws: A4 stainless steel Diffuser: Clear tempered glass Gasket: Gore-Tex valve to prevent condensation inside the fitting. Fixture Finish: BLK / WHI / GRY / COR / ANT / BRZ Fixture Material: Extruded Aluminum	Ν	Iounting Location: Wall
Shape: Rectangle Length (mm): 300 Length (in): 11 13/16 Width (mm): 32 Width (in): 1 11/4 Extension (mm): 55 Extension (in): 2 3/16 Light Distribution: Adjustable / Direct Weight (kg): 1.2 Weight (kg): 1.2 Weight (lbs): 2.6 Screws: A4 stainless steel Diffuser: Clear tempered glass Gasket: Gore-Tex valve to prevent condensation inside the fitting. Fixture Finish: BLK / WHI / GRY / COR / ANT / BRZ Fixture Material: Extruded Aluminum	S	ubcategory: Wallwash
Length (mm): 300 Length (in): 11 13/16 Width (mm): 32 Width (in): 1 1/4 Extension (mm): 55 Extension (in): 2 3/16 Light Distribution: Adjustable / Direct Weight (kg): 1.2 Weight (kg): 2.6 Screws: A4 stainless steel Diffuser: Clear tempered glass Gasket: Gore-Tex valve to prevent condensation inside the fitting. Fixture Finish: BLK / WHI / GRY / COR / ANT / BRZ Fixture Material: Extruded Aluminum	P	HYSICAL
Length (in): 11 13/16 Width (mm): 32 Width (in): 1 13/4 Extension (mm): 55 Extension (in): 2 3/16 Light Distribution: Adjustable / Direct Weight (kg): 1.2 Weight (lbs): 2.6 Screws: A4 stainless steel Diffuser: Clear tempered glass Gasket: Gore-Tex valve to prevent condensation inside the fitting. Fixture Finish: BLK / WHI / GRY / COR / ANT / BRZ Fixture Material: Extruded Aluminum	S	hape: Rectangle
Width (mm): 32 Width (in): 1 1/4 Extension (mm): 55 Extension (in): 2 3/46 Light Distribution: Adjustable / Direct Weight (kg): 1.2 Weight (lbs): 2.6 Screws: A4 stainless steel Diffuser: Clear tempered glass Gasket: Gore-Tex valve to prevent condensation inside the fitting. Fixture Finish: BLK / WHI / GRY / COR / ANT / BRZ Fixture Material: Extruded Aluminum	L	ength (mm): 300
Width (in): 1 ½, Extension (mm): 55 Extension (in): 2 ³/ ₁₆ Light Distribution: Adjustable / Direct Weight (kg): 1.2 Weight (lbs): 2.6 Screws: A4 stainless steel Diffuser: Clear tempered glass Gasket: Gore-Tex valve to prevent condensation inside the fitting. Fixture Finish: BLK / WHI / GRY / COR / ANT / BRZ Fixture Material: Extruded Aluminum	L	ength (in): 11 ¹³ / ₁₆
Extension (mm): 55 Extension (in): 2 3/16 Light Distribution: Adjustable / Direct Weight (kg): 1.2 Weight (lbs): 2.6 Screws: A4 stainless steel Diffuser: Clear tempered glass Gasket: Gore-Tex valve to prevent condensation inside the fitting. Fixture Finish: BLK / WHI / GRY / COR / ANT / BRZ Fixture Material: Extruded Aluminum	V	/idth (mm): 32
Extension (in): 2 ¾ ₁₆ Light Distribution: Adjustable / Direct Weight (kg): 1.2 Weight (lbs): 2.6 Screws: A4 stainless steel Diffuser: Clear tempered glass Gasket: Gore-Tex valve to prevent condensation inside the fitting. Fixture Finish: BLK / WHI / GRY / COR / ANT / BRZ Fixture Material: Extruded Aluminum	V	/idth (in): 1 ½
Light Distribution: Adjustable / Direct Weight (kg): 1.2 Weight (lbs): 2.6 Screws: A4 stainless steel Diffuser: Clear tempered glass Gasket: Gore-Tex valve to prevent condensation inside the fitting. Fixture Finish: BLK / WHI / GRY / COR / ANT / BRZ Fixture Material: Extruded Aluminum	Ε	xtension (mm): 55
Weight (kg): 1.2 Weight (lbs): 2.6 Screws: A4 stainless steel Diffuser: Clear tempered glass Gasket: Gore-Tex valve to prevent condensation inside the fitting. Fixture Finish: BLK / WHI / GRY / COR / ANT / BRZ Fixture Material: Extruded Aluminum	Ε	xtension (in): 2 ³ / ₁₆
Weight (lbs): 2.6 Screws: A4 stainless steel Diffuser: Clear tempered glass Gasket: Gore-Tex valve to prevent condensation inside the fitting. Fixture Finish: BLK / WHI / GRY / COR / ANT / BRZ Fixture Material: Extruded Aluminum	L	ight Distribution: Adjustable / Direct
Screws: A4 stainless steel Diffuser: Clear tempered glass Gasket: Gore-Tex valve to prevent condensation inside the fitting. Fixture Finish: BLK / WHI / GRY / COR / ANT / BRZ Fixture Material: Extruded Aluminum	V	/eight (kg): 1.2
Diffuser: Clear tempered glass Gasket: Gore-Tex valve to prevent condensation inside the fitting. Fixture Finish: BLK / WHI / GRY / COR / ANT / BRZ Fixture Material: Extruded Aluminum	V	Veight (lbs): 2.6
Gasket: Gore-Tex valve to prevent condensation inside the fitting. Fixture Finish: BLK / WHI / GRY / COR / ANT / BRZ Fixture Material: Extruded Aluminum	S	crews: A4 stainless steel
Fixture Finish: BLK / WHI / GRY / COR / ANT / BRZ Fixture Material: Extruded Aluminum	D	iffuser: Clear tempered glass
Fixture Material: Extruded Aluminum	G	asket: Gore-Tex valve to prevent condensation inside the fitting.
	F	ixture Finish: BLK / WHI / GRY / COR / ANT / BRZ
ELECTRICAL	F	ixture Material: Extruded Aluminum
	E	LECTRICAL

LECTRICAL
amp Type: LED
nput Wattage (W): 9.5 / 5.5 (Dif.)
otal Output Wattage (W): 9 / 5 (Dif.)
river Included: No
river Location: Remote
river Type: Constant Voltage - Universal
river Class: Class 2
nput Voltage (V): 120 - 277
Output Voltage (V): 24
pon Request: (Not included - see components [IP65 or higher

enclosure to be supplied by others]) 0-10Vdc dimming / Phase dimming / Non-dimming 120/277Vac

LED


Number of LEDs: 9 Color Temperature (°K): 3000 / 4000 Max. Delivered Lumen (lm): 750 / 780 Nominal Lumen (lm): 1260 / 1305 CRI: >80 CRI Lamp Life (hrs): 60000

OPTICAL

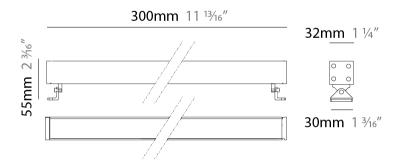
Optic°: 13 / 26 / 40 / DIF / ELL

RATINGS AND CERTIFICATIONS

Certified By: Certified for North American Standards IP rating: IP65 IK Rating: IK07 Bug Rating: B1 U1 G0





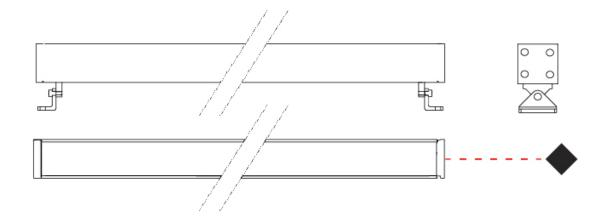






E9W518-

PROJECT	
ТҮРЕ	
SPECIFIER	
QUANTITY	
DATE	







E9W536				
base number	Color	Finish	Lens	

1.To build a product code in our configurator select the specify button on the base model # product page

2. To build a manual product code on this datasheet choose from the options listed below in blue font and add the suffix to the base model #

GENERAL

Series: Mini Corniche	
Brand: Platek	
Division: Exterior	
Mounting Type: Surface	
Mounting Location: Wall	
Subcategory: Wallwash	

Division: Exterior
Mounting Type: Surface
Mounting Location: Wall
Subcategory: Wallwash
PHYSICAL
Shape: Rectangle
Length (mm): 600
Length (in): 23 \(\frac{5}{8} \)
Width (mm): 32
Width (in): 1 1/4
Height (mm): 32
Height (in): $1\frac{1}{4}$
Extension (mm): 55
Extension (in): 2 ³ / ₁₆
Light Distribution: Adjustable / Direct
Weight (kg): 1.8
Weight (lbs): 4.0
Screws: A4 stainless steel
Diffuser: Clear tempered glass
Gasket: Gore-Tex valve to prevent condensation inside the fitting.
Fixture Finish: BLK / WHI / GRY / COR / ANT / BRZ
Fixture Material: Extruded Aluminum
ELECTRICAL
Lamp Type: LED

ELECTRICAL
Lamp Type: LED
Input Wattage (W): 18.5 / 10.5 (Dif.)
Total Output Wattage (W): 18 / 10 (Dif.)
Driver Included: No
Driver Location: Remote
Driver Type: Constant Voltage - 120 / 277Vac
Driver Class: Class 2
Input Voltage (V): 120 - 277
Output Voltage (V): 24
Upon Request: (Not included - see components [IP65 or higher

enclosure to be supplied by others]) 0-10Vdc dimming / Phase dimming / Non-dimming 120/277Vac

LED
Number of LEDs: 18
Color Temperature (°K): 3000 / 4000
Max. Delivered Lumen (lm): 1500 / 1560
Nominal Lumen (lm): 2520 / 2610
CRI: >80 CRI
Lamp Life (hrs): 60000
OPTICAL

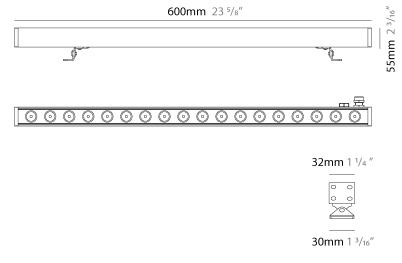
Optic°: 13 / 26 / 40 / DIF / ELL

RATINGS AND CERTIFICATIONS

Certified By: Certified for North American Standards		
IP rating: IP65		
IK Rating: IK07		
Bug Rating: B2 U1 G0		

PROJECT			
ГҮРЕ			
SPECIFIER			
QUANTITY			
DATE			



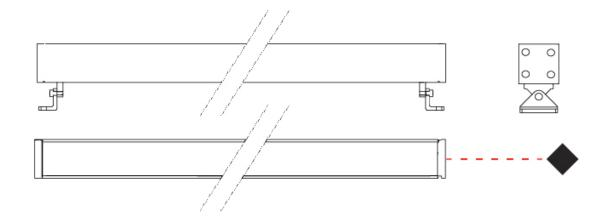






E9W536-

PROJECT	
ТҮРЕ	
SPECIFIER	
QUANTITY	
DATE	







E9W545					
base number	Color	Finish	Lens		

1.To build a product code in our configurator select the specify button on the base model # product page

2. To build a manual product code on this datasheet choose from the options listed below in blue font and add the suffix to the base model #

GENERAL

Series: Mini Corniche	
Brand: Platek	
Division: Exterior	
Mounting Type: Surface	
Mounting Location: Wall	
Subcategory: Wallwash	

Division, Exterior
Mounting Type: Surface
Mounting Location: Wall
Subcategory: Wallwash
PHYSICAL
Shape: Rectangle
Length (mm): 1200
Length (in): 47 1/4
Width (mm): 32
Width (in): 1 1/4
Height (mm): 32
Height (in): 1 1/4
Extension (mm): 55
Extension (in): $2\frac{3}{16}$
Light Distribution: Adjustable / Direct
Weight (kg): 2.5
Weight (lbs): 5.5
Screws: A4 stainless steel
Diffuser: Clear tempered glass
Gasket: Gore-Tex valve to prevent condensation inside the fitting.
Fixture Finish: BLK / WHI / GRY / COR / ANT / BRZ
Fixture Material: Extruded Aluminum
FLECTRICAL

LECTRICAL
amp Type: LED
nput Wattage (W): 40 / 21 (Dif)
otal Output Wattage (W): 36 / 20 (Dif)
river Included: No
river Location: Remote
river Type: Constant Voltage - 120 / 277Vac
river Class: Class 2
nput Voltage (V): 120 - 277
utput Voltage (V): 24
non Request: (Not included - see components [IP65 or higher

enclosure to be supplied by others]) 0-10Vdc dimming / Phase dimming / Non-dimming 120/277Vac

LED
Number of LEDs: 36
Color Temperature (°K): 3000 / 4000
Max. Delivered Lumen (lm): 3000 / 3120
Nominal Lumen (lm): 5040 / 5220
CRI: >80 CRI
Lamp Life (hrs): 60000
OPTICAL

Optic°: 13 / 26 / 40 / DIF / ELL

RATINGS A	AND CERT	IFICATIONS
-----------	----------	------------

Certified By: Certified for North American Standards			
IP rating: IP65			
IK Rating: IK07			
Bug Rating: B3 U1 G1			

PROJECT	
ТҮРЕ	
SPECIFIER	
QUANTITY	
DATE	

1200mm 47 ¹ / ₄ "		, ,
	<u> </u>	
000000000000000000000000000000000000000	0000	
32n	nm 1 1/4"	

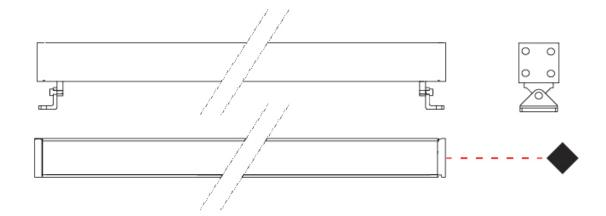


30mm 1 3/16"



E9W545-

PROJECT		
TYPE		
SPECIFIER		
QUANTITY		
DATE		







E9W554	ļ- .	_	-
base number	Color	Finish	Lens
	Temperature	Options	Options

1.To build a product code in our configurator select the specify button on the base model # product page

2. To build a manual product code on this datasheet choose from the options listed below in blue font and add the suffix to the base model #

GENERAL

Series: Mini Corniche	
Brand: Platek	
Division: Exterior	
Mounting Type: Surface	
Mounting Location: Wall	
Subcategory: Wallwash	

Division: Exterior	
Mounting Type: Surface	
Mounting Location: Wall	
Subcategory: Wallwash	
PHYSICAL	
Shape: Rectangle	
Length (mm): 900	
Length (in): 35 1/16	
Width (mm): 32	
Width (in): 1 1/4	
Height (mm): 32	
Height (in): 1 ¹ / ₄	
Extension (mm): 55	
Extension (in): 2 ½	
Light Distribution: Adjustable / Direct	
Weight (kg): 2.2	
Weight (lbs): 4.8	
Screws: A4 stainless steel	
Diffuser: Clear tempered glass	
Gasket: Gore-Tex valve to prevent condensation inside the fitting.	
Fixture Finish: BLK / WHI / GRY / COR / ANT / BRZ	
Fixture Material: Extruded Aluminum	
ELECTRICAL	
Lamp Type: LED	

ELECTRICAL
Lamp Type: LED
Input Wattage (W): 29 / 15.5 (Dif.)
Total Output Wattage (W): 27 / 15 (Dif.)
Driver Included: No
Driver Location: Remote
Driver Type: Constant Voltage - 120 / 277Vac
Driver Class: Class 2
Input Voltage (V): 120 - 277
Output Voltage (V): 24
Upon Request: (Not included - see components [IP65 or higher

enclosure to be supplied by others]) 0-10Vdc dimming / Phase dimming / Non-dimming 120/277Vac

LED
Number of LEDs: 27
Color Temperature (°K): 3000 / 4000
Max. Delivered Lumen (lm): 2260 / 2350
Nominal Lumen (lm): 3780 / 3915
CRI: >80 CRI
Lamp Life (hrs): 60000
OPTICAL

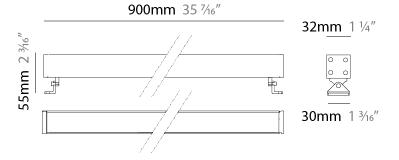
Optic°: 13 / 26 / 40 / DIF / ELL

RATINGS AND CERTIFICATIONS

iditinios into central iditions	
Certified By: Certified for North American Standards	
IP rating: IP65	
IK Rating: IK07	
Bug Rating: B3 III G1	

PROJECT	
ТҮРЕ	
SPECIFIER	
QUANTITY	
DATE	



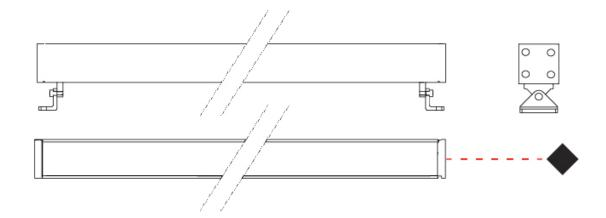






E9W554-

PROJECT	
ТҮРЕ	
SPECIFIER	
QUANTITY	
DATE	







Temperature Options

E9W574	ļ-	-	
la a a a a a a a a a a a a a a a a a a	Color	Finish	—

1.To build a product code in our configurator select the specify button on the base model # product page

2. To build a manual product code on this datasheet choose from the options listed below in blue font and add the suffix to the base model #

GENERAL

Series: Mini Corniche	
Brand: Platek	
Division: Exterior	
Mounting Type: Surface	
Mounting Location: Wall	
Subcategory: Wallwash	

mounting Type: Surface
Mounting Location: Wall
Subcategory: Wallwash
PHYSICAL
Shape: Rectangle
Length (mm): 100
Length (in): 3 15/16
Width (mm): 32
Width (in): 1 1/4
Height (mm): 32
Height (in): $1\frac{1}{4}$
Extension (mm): 55
Extension (in): 2 ½
Light Distribution: Adjustable / Direct
Weight (kg): 1.2
Weight (lbs): 2.6
Screws: A4 stainless steel
Diffuser: Clear tempered glass
Gasket: Gore-Tex valve to prevent condensation inside the fitting.
Fixture Finish: BLK / WHI / GRY / COR / ANT / BRZ
Fixture Material: Extruded Aluminum
ELECTRICAL

ELECTRICAL

Lamp Type: LED
Input Wattage (W): 3.5 / 1.5 (Dif)
Total Output Wattage (W): 3 / 1 (Dif)
Driver Included: No
Driver Location: Remote
Driver Type: Constant Voltage - Universal
Driver Class: Class 2
Input Voltage (V): 120 - 277
Output Voltage (V): 24
Upon Request: (Not included - see components [IP65 or higher enclosure to be supplied by others]) 0-10/vdc dimming / Phase dimming

/ Non-dimming 120/277Vac

LED
Number of LEDs: 3
Color Temperature (°K): 3000 / 4000
Max. Delivered Lumen (lm): 250 / 260
Nominal Lumen (lm): 420 / 435
CRI: >80 CRI
Lamp Life (hrs): 60000

OPTICAL

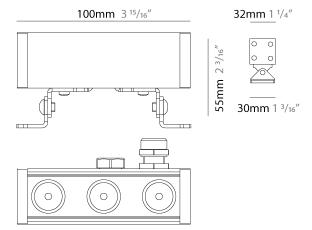
Optic°: 13 / 26 / 40 / DIF / ELL

RATINGS AND CERTIFICATIONS

Certified By: Certified for North American Standards
IP rating: IP65
IK Rating: IK07
Bug Rating: B1 U1 G0

PROJECT	
TYPE	
SPECIFIER	
QUANTITY	
DATE	










E9W574-

PROJECT	
YPE	_
PECIFIER	_
QUANTITY	_
DATE	_







MINI CORNICHE

PROJECT	
ТҮРЕ	
SPECIFIER	
QUANTITY	
DATE	

Fixture Finish













Digital: Not all screens are calibrated the same, and therefore, colors will appear differently between screens. **Physical:** When texture is involved, there will be variations in color, character and tone within a product series and between product families.





MINI CORNICHE

PROJECT		
TYPE		
SPECIFIER		
QUANTITY		
DATE		

LEGEND

	floor-mounted	¥	pivotable	*	special LED (upon request) RGB, RGBW, tunable, gold+, meat+, art+, fashion+
Ť	wall and ceiling: recessed and surface mounted	<u>`</u>	rotating		warm dim / natural dimming LED
		V			0
1	ceiling-mounted and wall-mounted	Œ	illuminate tilted	0	rechargeable battery powered
\rightarrow	wall-mounted	Y	color of suspension cable	71400	fixture with natural vivid LED (upon request)
Y	omni-directional light distribution	↓	length of suspension cable	CRI	color rendering index
À	direct light distribution	Δ	reflector degree selection	(°K)	color temperature
X	direct/indirect light distribution	s s	super spot	LM	lumen (luminous flux)
Y	indirect light distribution	*	lens	₩)	efficacy (lumens per watt)
	asymmetric light distribution	8	lens pack	UGR	Unified Glare Rating (UGR) range from 5-40
X	aura light distribution	0	shine ring	*	marine grade (AISI 316 stainless steel)
R	round wall or ceiling cut-out	0	integrated shine ring with diffuser	30	walk on
\Box	square wall or ceiling cut-out		free individual colors 01-29	9	drive on
4	the supplied jig specifies the cutout dimensions	C	individual colors: 00 (free of charge), 01-25 (extra charge)	OSC	Dark Sky Compliance
d **	minimum distance (meters) lamp - object	♦	luminaire part to be colored (F1)	Ġ	Americans with Disabilities Act (less than 4" off the wall located between 27"-84" from floor)
$\hat{\pm}$	recessed depth		luminaire part to be colored (F2)		lamp protected against explosion
<u></u>	ceiling thickness in mm		luminaire part to be colored (F3)		blown glass using traditional methods by master glass blower
1	ceiling thickness selection		luminaire part to be colored (F4)	♦ ®	acoustic material
	dimmable DP (phase), DV (0-10V), DD (dali), DS (step-dim)	•	luminaire part to be colored (F5)		protection class I, protection insulation
C.S.	included or excluded LED driver/transformer/ control gear		color of 3-circuit adaptor		protection class II, protection insulation
8	separately switchable	\odot	indirect diffuser	. @	ETL Certified to UL and CSA Standards
•	sensor	0	direct diffuser	. (A)	UL Certified to UL and CSA Standards
	remote control	0	ball-proof (upon request)	(II)	CSA Certified to UL and CSA Standards
9	available upon request	9	accessory	\mathbf{Z}	Certified for North American Standards

IP RATING

IP20	protected against ingress of solid bodies greater than 12.5mm (finger)
IP33	protected against ingress of solid bodies greater than 2.5mm protected against sprays of water up to 60 degrees from the vertical (rain)
IP40	protected against ingress of solid bodies greater than 1mm (wire) no protection against the ingress of moisture
IP43	protected against ingress of solid bodies greater than 1mm (wire) protected against sprays of water up to 60 degrees from the vertical (rain)
IP44	protected against ingress of solid bodies greater than 1mm (wire) protected against water splashed from all directions
IP54	protected against limited ingress of dust (wet rooms/covered outdoor areas) protected against water splashed from all directions
IP65	protected against ingress of dust protected against jets of water
IP66	protected against ingress of dust protected against powerful jets of water or heavy seas
IP67	protected against ingress of dust protected against immersion of water between 15cm - 1m for 30 minutes
IP68	protected against ingress of dust protected against immersion of water under pressure for long periods

IK RATING

above the surface)

IK02	protected against 0.2 joules impact (equivalent to 0.25kg mass dropped from 80mm above the surface)
ІКОЗ	protected against 0.35 joules impact (equivalent to 0.25kg mass dropped from 140mm above the surface)
IK04	protected against 0.5 joules impact (equivalent to 0.25kg mass dropped from 200mm above the surface)
IK05	protected against 0.7 joules impact (equivalent to 0.25kg mass dropped from 280mm above the surface)
IK06	protected against 1 joules impact (equivalent to 0.25kg mass dropped from 400mm above the surface)
IK07	protected against 2 joules impact (equivalent to 0.5kg mass dropped from 400mm above the surface)
IK08	protected against 5 joules impact (equivalent to 1.7kg mass dropped from 300mm above the surface)
IK09)	protected against 10 joules impact (equivalent to 5.0kg mass dropped from 200mm above the surface)

protected against 20 joules impact (equivalent to 5.0kg mass dropped from 400mm above the surface)

protected against 0.14 joules impact (equivalent to 0.25kg mass dropped from 56mm